

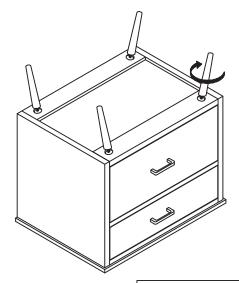
ASSEMBLY INSTRUCTIONS

VF41036WH / VF41036WB / VF41036MBL VF41036MGN

for free standing application



Step 1



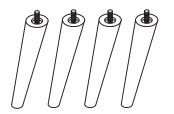
warning: Use two people to lift the vanity. Upon turning over the vanity upright, do not allow pressure to apply to one single leg or one single side.

Finished

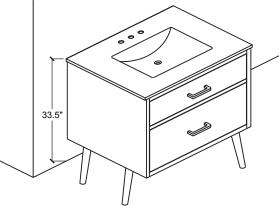


LEG x4

Parts list



Wall



Page 2